

LinkRunner® AT

Copper & Fiber Autotester

Overview

The LinkRunner® AT offers user-configured auto-tests for a wide range of important tasks. This network tester's quick cable test and switch identification facilitates fast problem isolation. Test results can be automatically uploaded to the Link-Live results management cloud service to improve collaboration between network engineers and technicians, creating greater job visibility, project control, and fleet management.

- Discover nearest switch name and port information via CDP/LLDP/EDP and verify link speed/duplex and connectivity to TCP/IP network with AutoTest
- Validate up to 30W 802.3af/at PSE with TruePower™ loaded Power-over-Ethernet (PoE)
- Verify twisted-pair cable length and wire-map in a snap
- AutoTest verifies and documents PoE, nearest switch, DHCP, DNS and Gateway service, and key devices connectivity in one go
- · Automate reporting and enable collaboration with result upload and management via Link-Live Cloud Service





Key Features



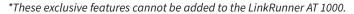
(😭 Two Models: LRAT-2000 and LRAT-1000

LinkRunner AT is available in two models: LRAT-2000 and LRAT-1000. LinkRunner AT 2000 adds the following exclusive features:

- Fiber support*
- IPv6 support*
- More result storage: 50 instead of 10*
- TruePower™ PoE Power test up to 30W*
- Reflector support*
- Uses Li-ION rechargeable battery instead of AA battery pack

Capability Comparison

DO YOU NEED	LRAT-1000	LRAT-2000
Test PoE 30W loaded		•
Performance Test Reflector		•
Perform Cable Test	•	•
Perform Switch Test	•	•
Perform DHCP, DNS, and Gateway Test	•	•
Test IP Target	10	10
Battery	AA X 4	Li-ION





Left: LRAT-2000 / Right: LRAT-1000

(■) Cable length, Wiremap, and Location

Users can easily find opens, shorts, miswires, and split pairs in three different ways:

- On non-terminated cable
- · With a WireView Cable Identifier
- · Check patch cord with the built-in wiremap port on the side of the LinkRunner AT

Cable Location

Locate cable runs with toning, switch port advertisement, switch port link light blinking, and remote cable identifiers. Toning supports both analog and digital IntelliTone modes

Discover Nearest Switch and VLAN

The LinkRunner AT uses the IEEE Link Layer Discovery Protocol (LLDP), along with the Cisco and Extreme Discovery Protocols (CDP and EDP) to display the nearest switch model, slot, port and VLAN configured.

The LinkRunner AT displays the following critical nearest switch information:

- Switch name and model
- Chassis, slot and port
- Switch IP address
- Voice and Data VLAN IDs
- Duplex and speed (actual and advertised)
- Signal Strength
- Connection (MDI or MDI/X)
- PoE voltage and power (actual and test limit)
- Graphical representation of power on pairs



(🖫 -) Packet Reflector

The LinkRunner AT features a packet reflector mode that allows the device to be used remotely during end-to-end network path performance tests to validate LAN and WAN throughput capabilities, up to 1Gbps. The reflector mode can be configured to swap MAC and/or IP addresses. LinkRunner AT 2000 supports packet reflection for:

EtherScope™ nXG Portable Network Expert



TruePower™ PoE Testing - Power Over Ethernet Testing

LinkRunner AT features the ability to validate TruePower delivery before installing cameras, APs, and phones to ensure a smooth deployment. Quickly validate PoE performance by drawing actual power up to the 802.3at standard 25.5W. Load the circuit to stress switches, cabling and patch panels, all while measuring the voltage and pairs being used.

IP V4/V6 Addressing

Validate the IPv4 DHCP auto-negotiation process, subnet and DHCP server and verify IPv6 Link-Local and Global addressing.

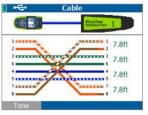
Key Service and Device Connectivity

LinkRunner AT can perform either a Ping or a TCP port open test to verify connectivity. The test conducted will reveal connection and response time to the default Gateway, preferred DNS server, and alternate DNS server. LinkRunner AT can connect to as many as 10 user-defined target devices, servers or services, testing using Ping, or a userdefined TCP port number. If a URL is used as the target, results will include response time and an IP address.

802.1x Authentication

Verify access to secure networks using 802.1x and MAC Access Control Lists (ACL). The included LinkRunner AT Manager Software can be used to enable 802.1x and download certificates.





Cable wiring validation



Switch information



Packet Reflector Mode



PoF Setup



AutoTest Results



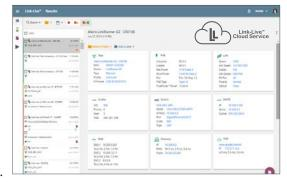
Configuration Settings



Automated Test Results Management

Serving as a centralized test results and device management system, the free Link-Live Cloud Service transforms team workflows with the ability to quickly and easily log, document, and report test activity from all LinkSprinter®, LinkRunner AT, LinkRunner G2, LinkRunner 10G, AirCheck™ G2 handheld network testers.

Once the instrument is connected to the Link-Live Cloud service, your test results are automatically uploaded to the dashboard for project management and reporting. You have the option of uploading additional files, screenshots, images, profiles, packet captures, location information, and comments anytime. Also, certain NetAlly instruments with AllyCare Support can receive firmware updates "over the network" from Link-Live as they become available.



Simplify report generation across media types for network deployment documentation

An API is available to retrieve and integrate data from Link-Live into other management platforms, such as your trouble-ticket application or network management system. This gives you the ability to easily provide proof-of-performance and better manage jobs and staff efficiency.

This unified dashboard of both wired and Wi-Fi network connectivity results enables you to:

- Reduce results management overhead for multiple testers and users
- Enables seamless collaboration between site personnel and remote experts
- · Attach photos, user comments to each result, adding context for future changes and troubleshooting
- For asset management, ability to associate serial numbers of installed devices, and/or cable/walljack label to specific test results

Ordering Guide

Model Number/Name	Description
LRAT-1000	Includes: (1) LinkRunner AT 1000 tester with AA battery pack, 4 AA batteries, WireView Cable ID #1, USB cable, <i>Getting Started Guide</i> , and soft case.
LRAT-2000	Includes: (1) LinkRunner AT 2000 tester with Li-ion battery, power supply with regional power plugs, WireView Cable ID #1, RJ-45 coupler, USB cable, <i>Quick Start Guide</i> and soft case.
LRAT-2000-KIT	Includes: (1) LinkRunner AT 2000 tester with Li-ion battery, power supply with regional power plugs, WireView Cable ID #1-#6, RJ-45 coupler, <i>Quick Start Guides</i> , USB cable, holster, and medium soft case.
LINKSOLUTIONS-KIT	Includes: (1) LinkRunner AT 2000 tester, (2) LinkSprinter network testers, (1) LinkRunner AT holster, and (2) LinkSprinter holsters.
ACKG2-LRAT2000	Includes: (1) AirCheck G2 Wi-Fi Tester, AC charger, (2) USB cable, <i>Quick Start Guides</i> , external directional antenna, holster, automobile charger, (1) LinkRunner AT 2000 tester with Li-ION battery, AC charger, WireView Cable ID #2-6, large folding test kit pouch, holster, RJ-45 coupler, and (2) soft carrying cases.

Support

Model Number/Name	Description
LRAT-1000-1YS	1 year AllyCare Support for LRAT-1000
LRAT-1000-3YS	3 year AllyCare Support for LRAT-1000
LRAT-2000-1YS	1 year AllyCare Support for LRAT-2000
LRAT-2000-3YS	3 year AllyCare Support for LRAT-2000
AIRCHECK-G2-1YS	1 year AllyCare Support for AIRCHECK-G2, AIRCHECK-G2-KIT, AIRCHECKG2-TA-KT, ACKG2-LRAT2000 (covers ACKG2 only) and LR-G2-ACKG2-CBO (covers ACKG2 only)
AIRCHECK-G2-3YS	3 year AllyCare Support for AIRCHECK-G2, AIRCHECK-G2-KIT, AIRCHECKG2-TA-KT, ACKG2-LRAT2000 (covers ACKG2 only) and LR-G2-ACKG2-CBO (covers ACKG2 only)

Accessories

Model Number/Name	Description
PWR-CHARGER	AC Charger replacement
WBP-LION-GREEN	LinkRunner AT Lithium Ion Replacement Battery
LRAT-AA-GREEN	LinkRunner AT AA Battery Pack
LRAT-HOLSTER	LinkRunner AT Holster
SFP-1000SX	SX Gig Fiber SFP transceiver with DDM (850 nm, Multimode)
SFP-1000LX	LX Gig Fiber SFP transceiver with DDM (1310 nm, Singlemode)
SFP-1000ZX	ZX Gig Fiber SFP transceiver (1550 nm, Singlemode)
SFP-100FX	100BASE-FX Fiber SFP transceiver with DDM (Multimode)
WIREVIEW 1	WireView wire mapper #1
WIREVIEW 2-6	WireView wire mappers #2-#6
MS-AUTO-CHG	Auto Lighter Charger Adapter

Specifications

General	
Dimensions	3.5 in x 7.8 in x 1.9 in (8.9 cm x 19.8 cm x 4.8 cm)
Weight	18 oz (0.5 kg)
Battery	LRAT-1000 - 4 AA alkaline batteries LRAT-2000 - Removable, rechargeable lithium-ion battery pack (18.5 Watt-hrs)
Battery Life	Typical operating life is 6 hours; Typical charge time is 3 hours
External AC Adapter/ Charger	AC input 90 to 264V AC 48 to 62 Hz input power DC output 15V DC at 1.2 Amps
Display	2.8 in color LCD (320 x 240 pixels)
Keypad	12-key elastomeric
Tone Generator	IntelliTone™ digital tone: [500 KHz]; analog tones: [400 Hz, 1 KHz]
Media Access; Copper	RJ-45: 10BASE-T, 100BASE-TX, 1000BASE-T and PoE (IEEE 802.3af and 802.3at)
Media Access; Fiber	SFP Adapter Port supports 100BASE-FX and 1000BASE-LX/ SX/ZX (LRAT-2000 Only)
Cable Tests	Pair lengths, opens, shorts, splits, crossed, straight through, and cable ID
Power over Ethernet (PoE)	Single ended testing: - User-defined testing to IEEE 802.3at class 0, 1, 2, 3, 4 without LLDP negation, or 4 with LLDP negotiation The following RSE Decembers are measured:
	The following PSE PoE parameters are measured: - Pairs used - Received class - PSE type - Unloaded voltage(V) - Loaded voltage (V) (LRAT-2000 with TruePower™) - Unloaded power (W) (LRAT-1000) - Loaded power (W) (LRAT-2000 with TruePower™)

Specifications continued

Environmental		
Operating Temperature	32°F to 113°F (0°C to +45°C)	
	NOTE: The battery will not charge if the internal temperature of the tester is above 122°F (50°C).	
Operating relative humidity (% RH without condensation)	90% (50°F to 95°F; 10°C to 35°C)	
	75% (95°F to 113°F; 35°C to 45°C)	
Storage temperature	-4°F to 140°F (-20°C to +60°C)	
Shock and vibration	Random, 2 g, 5 Hz-500 Hz (Class 2) 1 m drop	
Safety	EN 61010-1 2nd edition	
Safety (LR-AT 2000 only)	EN/IEC 60825-1:2007, EN/IEC 60825-2:2004+ A1:2007 (LRAT- 2000 only)	
Altitude	4,000 m; Storage: 12,000 m	
ЕМС	IEC 61326-1: Basic Electromagnetic Environment; CISPR 11: Group 1, Class A	
LinkRunner Manager Software		
Supported Operating Systems	Windows® Vista, Windows® XP, Windows® 7, Windows® 8, Windows® 10	
Processor	400 MHz Pentium processor or equivalent (minimum); 1 GHz Pentium processor or equivalent (recommended)	
RAM	96 MB (minimum); 256 MB (recommended)	
Hard Disk	Up to 500 MB of available space may be required	
Display	1024 x 768 high color, 32-bit (recommended)	
Certifications and Compliance		
C€	Conforms to relevant European Union directives	
	Conforms to relevant Australian Safety and EMC standards	

©2021 NetAlly®, LLC. Third-party trademarks mentioned are the property of their respective owners.

Premium Customer Services



AllyCare is a comprehensive support and maintenance service for NetAlly's Network Tools and AirMagnet® software that offers significant value over standard warranty. Membership of AllyCare can be purchased as either a 1-year membership or the value-added 3-year membership rate.

support.netally.com



